A WANDERING REPORT 03

Posted on 2022-10-302023-03-23by spd_wp_admin


Dear Reader (2022-10-30),

First to a clarification on how I number my posts. I am currently making sporadic contributions to 3 series. There are "Walking Reports", which as the name suggests, concern those events where I drive to a trailhead, walk and then return. There is the "White Over Red" series, which concern my walk along the GR 5. And lastly, there is the great catch all "Wandering Reports", where I ramble (ie wander) locally and afar. Today's report is in this last collection.

In true camera gear shopping fashion, I hummed, I hawed, I waited until a blade of grass bent towards the west, and eventually I bought a new "Canon rf 100-400 mm" lens. I went for the cheaper of the 2 possibilities, as the more expensive version was just that. That one is also heavier, and isn't even a full stop faster. So today you get a set of images using the new lens from a walk under contrast-less skies with Keith, and a drive out to Saskatchewan Crossing the weekend it closed for the season. I am pleased with the lens, and I have made a mental note that even with image stabilization, I need to watch my shutter speed. Some of these images are experiments, and some are decent. Of the decent ones, some could do with some post-processing refinement. Those refinements may have to wait as I have a new project in "the lab" for the month of November.














































You are welcome to share a link to this page with others.
As always, all comments are welcome and sought.
Cheers, Sean

2 Replies to "A Wandering Report 03"



2022-11-01 at 10:15 Edit

And here I am, after a couple of brief visits, with a cup of coffee and some time.

You know the trick of 1/focal length as the minimum shutter speed for a long lens, but the other trick is to get settled, compose, then click off 3 or 4 photos. I've often found the second or third one is the keeper.

- 3. I quite like it. One of my sure distractions when working downtown was watching exterior work on tall buildings. The mechanics of hanging a work platform many many stories high, where an actual crane is needed to extend out to the edge of the building, are fascinating. I can just imagine the engineering calculations.
- 4. That worked out as a photo far better than I had imagined it would.
- 5. I don't quite understand why the monks have a rope draped across their roof. I like the composition. This would be one where if I was going to do a print I'd be tempted to employ my limited technical Lightroom skillz to get rid of the bit of scaffolding on the right, and the bit of building on the left.
- 6. You know I'm of several minds about the peace bridge, but this is nicely composed. It seems balanced.
- 8. For a while I was in a gabion mood, but I was never really pleased with the results. Here the addition of the leaves seems to make the photo.

On to the mountain scenes.

- 9. My eyes are over on the right side of the photo, and want to go further right and up.
- 10. No sh!t, there we were, scrambling up the lee of the mountain as the wind howled around us and the blizzard was setting in, hoping to reach a sheltered spot where we could bivouac and wait it out.
- 11. The skies cleared, and we bailed on our summit attempt, opting to head down the mountain before it got worse again, dreaming of cats and hot chocolate.
- 16. One last look at the unattainable goal, knowing that turning around was the right thing to do. Mountaineering immortality can wait another day.
- 17. Dramatic!
- 18. That looks like a painful climb with all the texture.
- 19. I think this is my favourite of the mountain scenes. It's lovely, and the bit of warm colour only emphasizes how cold the rest of the scene is.
- 20. I've looked at this one a bunch, and I'm still not sure what I think. For a while my eyes were trying to decode it like one of the puzzles that used to be popular, where the random pattern suddenly resolves itself into a 3D shape. The lens seems to be wonderfully sharp.
 - 1. **spd_wp_admin** says: 2022-11-05 at 12:39 Edit

Keith, as always thank you for visiting and commenting. I love your story beginning with the comment on 10. Cheers